

AUTOMATION SENSOR TRANSIENT AND OVERVOLTAGE PROTECTION



DESCRIPTION

The PDFN2-32 is designed to protect 24 Volt proximity sensors for factory automation sensory applications. This device provides switch and reverse blocking protection and is compliant with IEC 61000-4-2, IEC 61000-4-4 and IEC 61000-4-5 standards. Available in a DFN2020-3 package configuration, the PDFN2-32 is an excellent solution where board space is at a preminum.

FEATURES

- Compatible with IEC 61000-4-2 (ESD): Air ±15kV, Contact ±8kV
- Compatible with IEC 61000-4-4 (EFT)
- Compatible with IEC 61000-4-5 (SURGE)
- Compliant for Interface with Logic Input Type 1, 2, 3 IEC 61131-2
- Double Diode Array for Switch Protection and Reverse Blocking Protection
- Minimum Breakdown Voltage (V_{BR}): 34V
- Maximum Clamping Voltage: 55V @ 25A, 8/20μs
- Blocking Diode Drop Forward Voltage (V_s): 1.1V @ 300mA
- Blocking Diode Maximum 10ms Square Pulse Current (I_{FSM}): 3A
- Ambient Operating Temperature: -40°C to 100°C
- · RoHS Compliant
- REACH Compliant

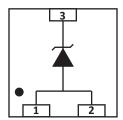
MECHANICAL CHARACTERISTICS

- Molded DFN2020-3 Package
- Lead-Free Plating
- Solder Reflow Temperature 260-270°C
- 8mm Tape and Reel Per EIA Standard 481
- Flammability Rating UL 94V-0

APPLICATIONS

- Factory Automation Sensors
- Proximity Sensor Interfaces

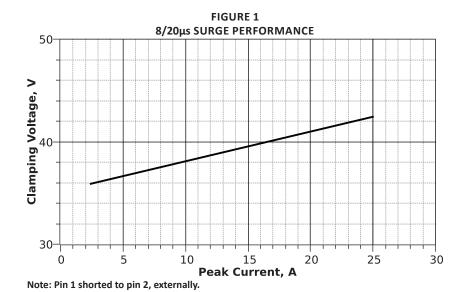
PIN CONFIGURATION



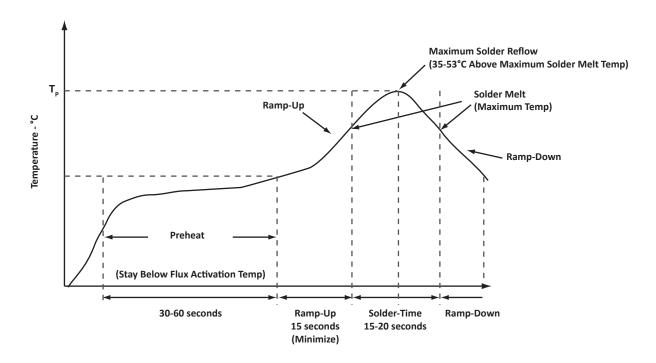
TYPICAL DEVICE CHARACTERISTICS

MAXIMUM RATINGS @ 25°C Unless Otherwise Specified							
PARAMETER	SYMBOL	VALUE	UNITS				
ESD Voltage Level per IEC 61000-4-2 (Air & Contact)	V _{ESD}	±30	kV				
Peak Surge Voltage Level per IEC 61000-4-5, R_{cc} = 500 Ω	V _{pp}	1	kV				
Peak Pulse Power (tp = 8/20μs) - See Figure 1	P _{pp}	1400	Watts				
Peak Pulse Power Dissipation	I _{PP}	25	Amps				
Storage Junction Temperature Range	T,	-40 to 150	°C				

	ELECTRICAL CHARACTERISTICS PER LINE @ 25°C Unless Otherwise Specified									
PART NUMBER	DEVICE MARKING	RATED STAND-OFF VOLTAGE	MINIMUM BREAKDOWN VOLTAGE	MAXIMUM BREAKDOWN VOLTAGE	MAXIMUM CLAMPING VOLTAGE (Fig. 2)	MAXIMUM LEAKAGE CURRENT	MAXIMUM LEAKAGE CURRENT			
		V _{wm} VOLTS	@ 1mA V _(BR) VOLTS	@ 1mA V _(BR) VOLTS	@ IP = 25A V _c VOLTS	@ 32V I _D nA	@ 32V, T _J = 150°C I _D μΑ			
PDFN2-32	232	32	34	37.8	55	200	5			



PACKAGE INFORMATION





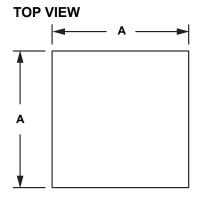
PROJEK DEVICES Only One Name Means ProTek Tion*

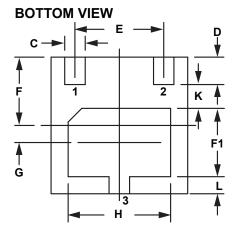
PACKAGE INFORMATION

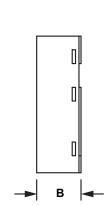
OUTLINE DIMENSIONS								
DIM	MILLIN	IETERS	INCHES					
	MIN	MAX	MIN	MAX				
Α	1.90	2.10	0.075	0.083				
В		0.65		0.026				
С	0.25	0.35	0.010	0.014				
D	0.35	0.45	0.014	0.018				
Е	1.	1.30		51				
F	0.95	1.05	0.037	0.041				
F1	0.90	1.10	0.035	0.043				
G	0.20	0.30	0.008	0.012				
Н	1.40	1.60	0.056	0.063				
K	0.30	0.35	0.012	0.014				
L	0.15	0.20	0.006	0.008				

NOTES

- 1. Dimensioning and tolerances per ANSI Y14.M, 1985.
- 2. Controlling dimension: inches.





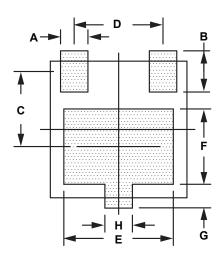


SIDE VIEW

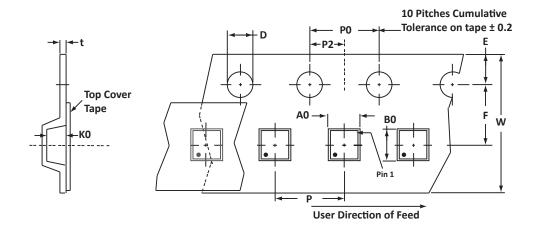
PAD LAYOUT DIMENSIONS							
DIM	MILLIMETERS	INCHES					
	NOM	NOM					
А	0.40	0.016					
В	0.50	0.020					
С	1.05	0.041					
D	1.30	0.051					
Е	1.60	0.063					
F	1.10	0.043					
G	0.25	0.010					
Н	0.40	0.016					

NOTES

1. Decimal tolerances for mounting pad: $\pm 0.003"$ (± 0.08 mm).



TAPE AND REEL



SPECIFICATIONS												
REEL DIA.	TAPE WIDTH	A0	В0	ко	D	E	F	W	P0	P2	Р	tmax
178mm (7")	8mm	2.20 ± 0.05	2.20 ± 0.05	0.8 ± 0.05	1.55 ± 0.10	1.75 ± 0.10	3.50 ± 0.05	8.00 ± 0.30	4.00 ± 0.10	2.00 ± 0.05	4.00 ± 0.05	0.25

NOTES

- 1. Dimensions are in millimeters.
- 2. Surface mount product is taped and reeled in accordance with EIA-481.
- 3. Suffix T74 = 7" Reel 4000 pieces per 8mm tape.
- 4. Marking on Part marking code and dot on package (see page 2).

ORDERING INFORMATION								
BASE PART NUMBER	TUBE QTY							
PDFN2-32	N/A	-T74	4,000	7"	N/A			
This device is only available in a Lead-Free configuration.								

05541.R2 6/18 Page 5 ISO 9001: 2015 CERTIFIED



COMPANY INFORMATION

COMPANY PROFILE

In business more than 25 years, ProTek Devices™ is a privately held semiconductor company. The company offers a product line of overvoltage protection and overcurrent protection components. These include transient voltage suppressor array (TVS arrays) avalanche breakdown diode, steering diode TVS array and electronics SMD chip fuses. These components deliver circuit protection in electronic systems from numerous overvoltage and overcurrent events. They include lightning; electrostatic discharge (ESD); nuclear electromagnetic pulses (NEMP); inductive switching; and electromagnetic interference (EMI) / radio frequency interference (RFI). ProTek Devices also offers LED wafer die for ESD protection and related high frequency products. ProTek Devices is ISO 9001:2015 certified.

CONTACT US

Corporate Headquarters

2929 South Fair Lane Tempe, Arizona 85282 USA

By Telephone

General: 602-431-8101

Sales: & Marketing: 602-414-5109 Customer Service: 602-414-5114 Product Technical Support: 602-414-5107

Bv Fax

General: 602-431-2288

By E-mail:

Asia Sales: asiasales@protekdevices.com
Europe Sales: europesales@protekdevices.com
U.S. Sales: ussales@protekdevices.com
Distributor Sales: distysales@protekdevices.com

Customer Service: service@protekdevices.com
Technical Support: support@protekdevices.com

ProTek Devices (Asia Pacific) Pte. Ltd.

8 Ubi Road 2, #06-19

Zervex

Singapore - 408538 Tel: +65-67488312 Fax: +65-67488313

Web

www.protekdevices.com

COPYRIGHT © ProTek Devices 2017 - This literature is subject to all applicable copyright laws and is not for resale in any manner.

SPECIFICATIONS: ProTek reserves the right to change the electrical and or mechanical characteristics described herein without notice

DESIGN CHANGES: ProTek reserves the right to discontinue product lines without notice and that the final judgement concerning selection and specifications is the buyer's and that in furnishing engineering and technical assistance. ProTek assumes no responsibility with respect to the selection or specifications of such products. ProTek makes no warranty, representation or guarantee regarding the suitability of its products for any particular purpose, nor does ProTek assume any liability arising out of the application or use of any product or circuit and specifically disclaims any and all liability without limitation special, consequential or incidental damages.

LIFE SUPPORT POLICY: ProTek Devices products are not authorized for use in life support systems without written consent from the factory.