# HIGH POWERED SURGE PROTECTION TVS ARRAY



### **DESCRIPTION**

The PVCOM24 is a powerful transient voltage suppressor designed to protect sensitive electronics from damage or latch-up due to EOS, lightning, CDE and ESD. This device offers board level protection with its fast response time, low operating voltage and clamping voltage. The PVCOM24 protects against a wide array of applications including industrial equipment, battery protection and fast charging USB Type-C interfaces. The PVCOM24 meets IEC 61000-4-2 (ESD), IEC 61000-4-4 (EFT) and IEC 61000-4-5 (Surge) requirements. This device is offered in a DFN-2 package configuration.

### **FEATURES**

- Compatible with IEC 61000-4-2 (ESD): Air ±30kV, Contact ±30kV
- Compatible with IEC 61000-4-4 (EFT): 4kV 5/50ns
- Compatible with IEC 61000-4-5 (Surge): 37A, 8/20μs
- 1600 Watts Peak Pulse Power per Line (tp = 8/20μs)
- Similar size as SOD-532 or 1.6mm x 0.8mm
- Unidirectional Configuration
- Low Leakage Current
- Low Clamping Voltage
- · High Peak Pulse Current Capability
- · RoHS Compliant
- REACH Compliant

### **MECHANICAL CHARACTERISTICS**

- DFN-2 Package
- Approximate Weight: 3mg
- Lead-Free Plating
- Solder Reflow Temperature:

Pure-Tin - Sn, 100: 260-270°C

- 8mm Tape and Reel Per EIA Standard 481
- Flammability Rating UL 94V-0

#### **APPLICATIONS**

- Industrial Equipment
- Battery Protection
- USB Fast Charging Voltage Bus
- Mobile Devices

# **PIN CONFIGURATION**

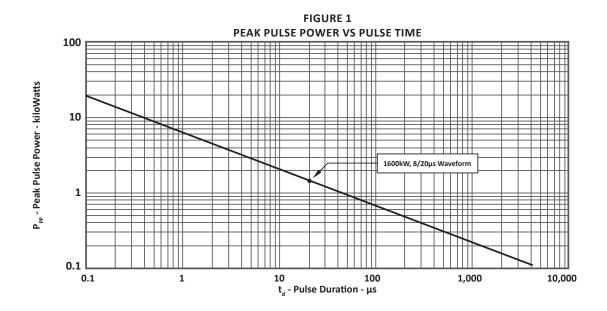


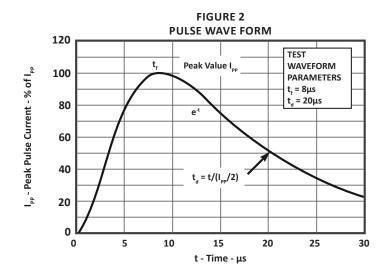
# **TYPICAL DEVICE CHARACTERISTICS**

MAXIMUM RATINGS @ 25°C Unless Otherwise Specified							
PARAMETER	SYMBOL	VALUE	UNITS				
Peak Pulse Power (tp = 8/20μs) - See Figure 1	P <sub>pp</sub>	1600	Watts				
Peak Pulse Current (tp = 8/20μs)	I <sub>pp</sub>	37	Amps				
Operating Temperature	T,	-40 to 150	°C				
Storage Temperature	T <sub>stg</sub>	-55 to 150	°C				
ESD Voltage Level per IEC 61000-4-2 (Air and Contact)	V <sub>ESD</sub>	±30	kV				

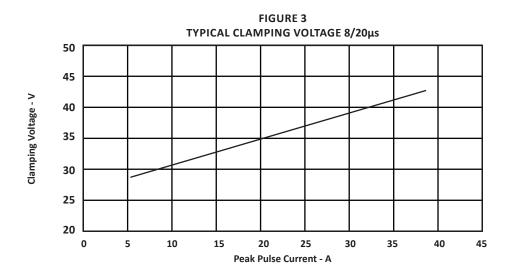
ELECTRICAL CHARACTERISTICS PER LINE @ 25°C Unless Otherwise Specified								
PART NUMBER	DEVICE MARKING	RATED STAND-OFF VOLTAGE	MINIMUM BREAKDOWN VOLTAGE	MAXIMUM CLAMPING VOLTAGE (Fig. 2)	MAXIMUM LEAKAGE CURRENT	TYPICAL CAPACITANCE		
		V <sub>wM</sub> VOLTS	@ 1mA V <sub>(BR)</sub> VOLTS	@ 8/20μs V <sub>c</sub> @ IPP VOLTS	@V <sub>wм</sub> Ι <sub>D</sub> μΑ	@0V, 1MHz C pF		
PVCOM24	V24	24.0	26.0	45V @ 37A	200	197.0		

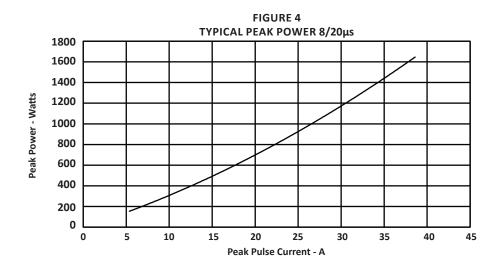
# **TYPICAL DEVICE CHARACTERISTICS**





# TYPICAL DEVICE CHARACTERISTICS





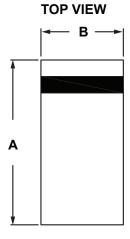
05656.R0 4/23 Page 4 ISO 9001 CERTIFIED COMPANY

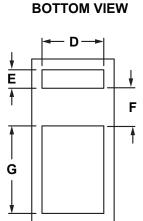
# **PACKAGE INFORMATION**

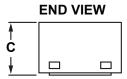
OUTLINE DIMENSIONS							
DIM	MILLIN	IETERS	INCHES				
	MIN	MAX	MIN	MAX			
А	1.50	1.70	0.059	0.067			
В	0.72	0.88	0.028	0.035			
С	0.47	0.56	0.018	0.022			
D	0.55	0.65	0.022	0.026			
Е	0.15	0.22	0.006	0.009			
F	0.33	0.40	0.013	0.016			
G	0.81	0.89	0.032	0.035			

### NOTES

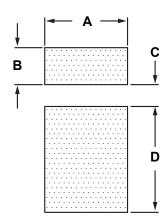
- 1. Dimensioning and tolerances per ANSI Y14.M, 1985.
- 2. Dimensions are exclusive of mold flash and metal burrs.



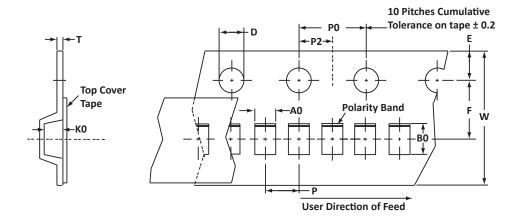




PAD LAYOUT DIMENSIONS						
DIM	MILLIMETERS	INCHES				
DIM	NOMINAL	NOMINAL				
А	0.80	0.032				
В	0.36	0.014				
С	0.21	0.008				
D	1.03	0.040				
	NOTES 1. Controlling dimension: millimeters.					



# **TAPE AND REEL**



SPECIFICATIONS												
REEL DIA.	TAPE WIDTH	A0	В0	ко	D	E	F	w	P0	P2	Р	tmax
178mm (7")	8mm	0.93 ± 0.05	1.78 ± 0.10	0.63 ± 0.05	1.55 ± 0.10	1.75 ± 0.10	3.50 ± 0.05	8.00 ± 0.30	4.00 ± 0.10	2.00 ± 0.05	2.00 ± 0.05	0.25

### NOTES

- 1. Dimensions are in millimeters.
- 2. Surface mount product is taped and reeled in accordance with EIA-481.
- 3. Marking on Part marking code (see page 2) and polarity band (unidirectional devices).

ORDERING INFORMATION							
BASE PART NUMBER	1BER LEADFREE SUFFIX TAPE SUFFIX QTY/REEL REEL SIZE						
PVCOM24	n/a	-T710	10,000	7"	n/a		
This device is only available in a Lead-Free configuration.							

05656.R0 4/23 Page 6 ISO 9001 CERTIFIED COMPANY

## COMPANY INFORMATION

#### **COMPANY PROFILE**

In business more than 30 years, ProTek Devices™ is a privately held semiconductor company. The company offers a product line of overvoltage protection that include Transient Voltage Suppressor (TVS) Arrays, Steering Diode Array Hybrids, High-power Components and Modules, as well as Steering Diodes, EMI Filter/TVS Arrays and Thyristor Surge Suppressors. These components deliver circuit protection in electronic systems from numerous overvoltage events. They include lightning; electrostatic discharge (ESD); nuclear electromagnetic pulses (NEMP); inductive switching; and electromagnetic interference (EMI) / radio frequency interference (RFI). ProTek Devices is an ISO 9001 certified company.

#### **CONTACT US**

#### **Corporate Headquarters**

2929 South Fair Lane Tempe, Arizona 85282 USA

#### By Telephone

General: 602-431-8101

Sales: & Marketing: 602-414-5109 Customer Service: 602-414-5114

Product Technical Support: 602-414-5107

#### By Fax

General: 602-431-2288

### By E-mail:

Asia Sales: <u>asiasales@protekdevices.com</u>
Europe Sales: <u>europesales@protekdevices.com</u>
U.S. Sales: <u>ussales@protekdevices.com</u>
Distributor Sales: distribusales@protekdevices.com

Distributor Sales: <a href="mailto:distysales@protekdevices.com">distysales@protekdevices.com</a>
Customer Service: <a href="mailto:service@protekdevices.com">service@protekdevices.com</a>
Technical Support: <a href="mailto:support@protekdevices.com">support@protekdevices.com</a>

#### ProTek Devices (Asia Pacific) Pte. Ltd.

8 Ubi Road 2, #06-19

Zervex

Singapore - 408538 Tel: +65-67488312 Fax: +65-67488313

#### Web

www.protekdevices.com

COPYRIGHT © ProTek Devices 2023 - This literature is subject to all applicable copyright laws and is not for resale in any manner.

SPECIFICATIONS: ProTek reserves the right to change the electrical and or mechanical characteristics described herein without notice

DESIGN CHANGES: ProTek reserves the right to discontinue product lines without notice and that the final judgement concerning selection and specifications is the buyer's and that in furnishing engineering and technical assistance. ProTek assumes no responsibility with respect to the selection or specifications of such products. ProTek makes no warranty, representation or guarantee regarding the suitability of its products for any particular purpose, nor does ProTek assume any liability arising out of the application or use of any product or circuit and specifically disclaims any and all liability without limitation special, consequential or incidental damages.

LIFE SUPPORT POLICY: ProTek Devices products are not authorized for use in life support systems without written consent from the factory.